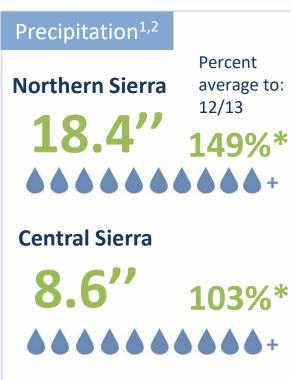
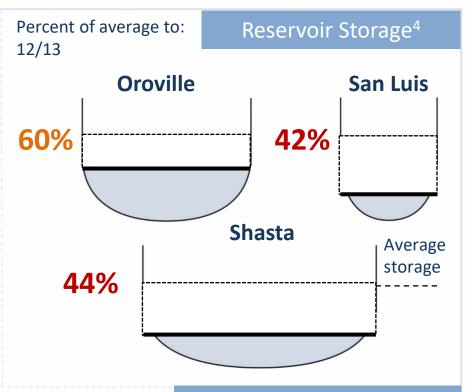


BY THE NUMBERS

December 16, 2021



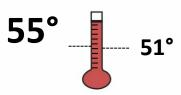


Water Temperature³

Average to: 12/13

Signature of the state of

Collinsville



Clifton Court Forebay

Water Flow and Quality^{4,5,6}

Flow (cfs) | % of 20 yr flow average

Salinity (μS/cm) | (ppm)

Sacramento River @Freeport

9,870 cfs | 40% 203 μS/cm | 104-156 ppm

San Joaquin River @Vernalis

558 cfs | 22% 616 μS/cm | 315-473 ppm

Combined CVP+SWP Diversion

¹ https://go.usa.gov/xQsUc ³ https://go.usa.gov/xURFU ⁵ https://go.usa.gov/xQsU2